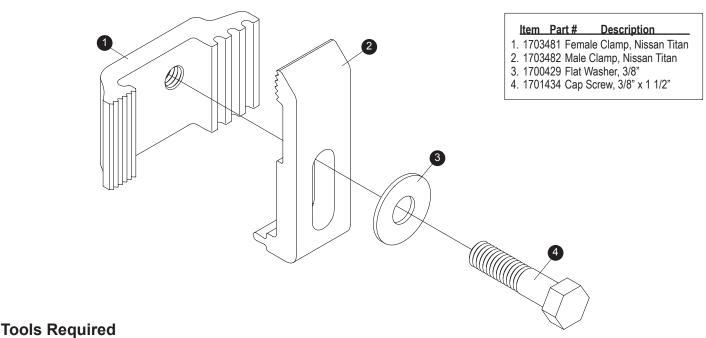
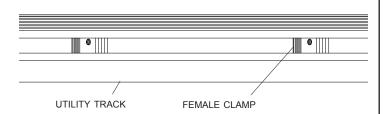
## **NISSAN TITAN SIDE RAIL INSTALLATION INSTRUCTIONS**



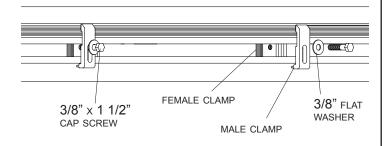
• 9/16" Wrench

NOTE: If your Nissan Titan pickup bed rails do not have utility tracks, install side rails as shown in your Edge Owners Manual.

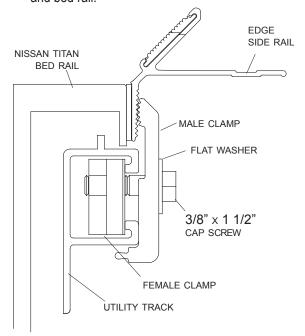
STEP 1: Insert female clamps, three per side, into utility tracks on Nissan bed rails.



STEP 2: Evenly space and fasten male clamps loosely to female clamps with 3/8" x 1 1/2" cap screws.



STEP 3: Install Edge side rails, wedging rails between male clamp and bed rail.



**STEP 4:** Tighten clamps securely.

**STEP 5:** Follow instructions in your Edge Owners Manual to finish installing your tonneau cover.



