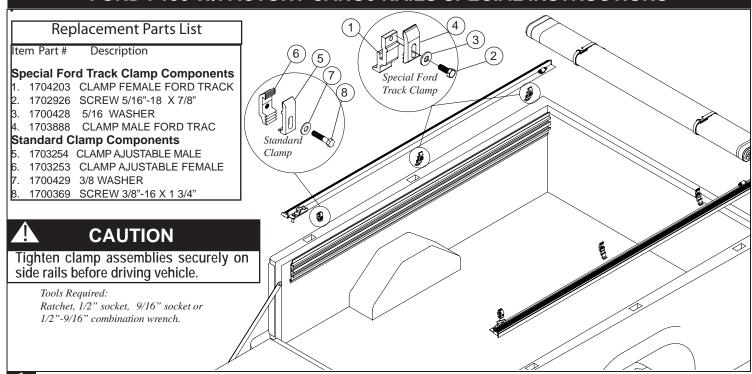
NOTICE

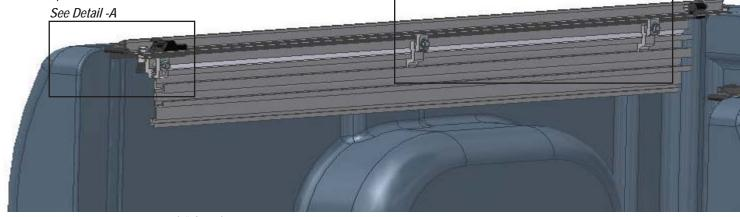
FORD F150 W/FACTORY CARGO RAILS SPECIAL INSTRUCTIONS

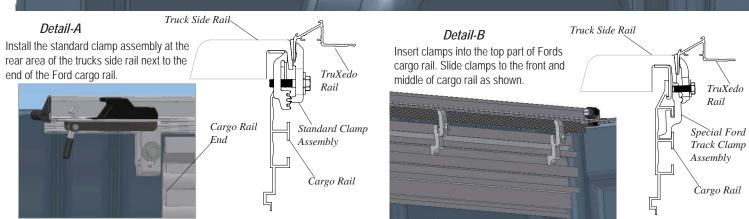


Correct clamping location: Place clamps in the locations shown below. See detail A and B for more information.

Driver side of rail is shown. Follow the same assembly steps for the passenger side rail. Refer to the owners manual for complete cover installation instructions

See Detail-B





By TruXedo, Inc.

P.O. Box 1078, 2209 Kellen Gross Dr., Yankton, SD 57078 **Phone**: 877- 878-9336 • Fax: (605) 664-9304 www.truxedo.com

